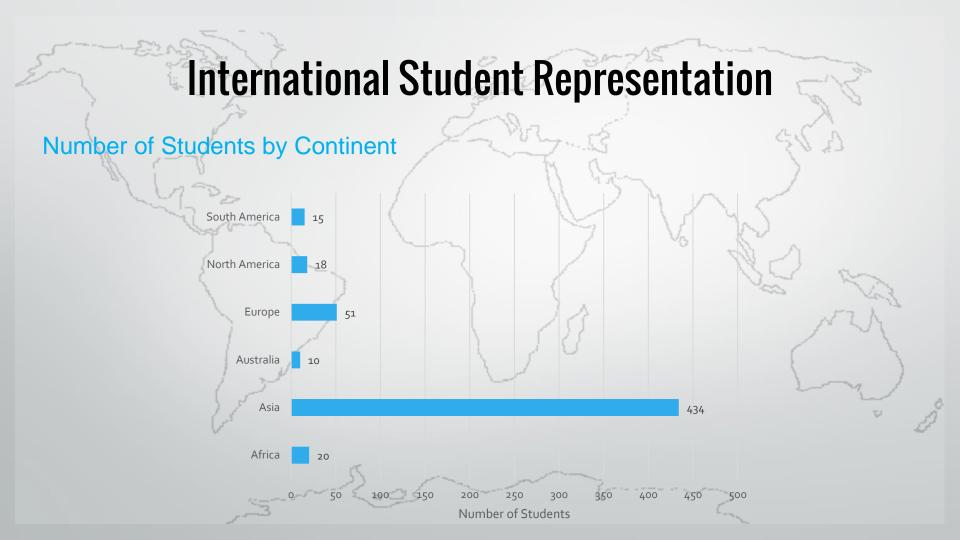
International Student Data



James Madison University Fall 2016



Top 4 Countries Represented

236 *****************

45 RRR

30 ŘŘŘ

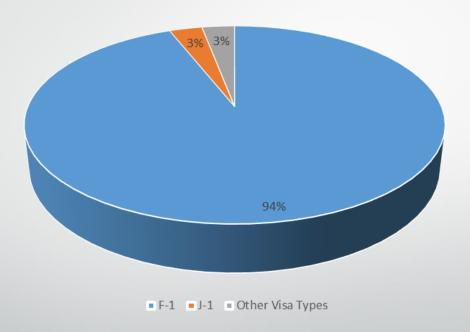
Saudi Arabia

*** * * ***

22



Visa Category Distribution



Academic Level

Undergraduate (UG)

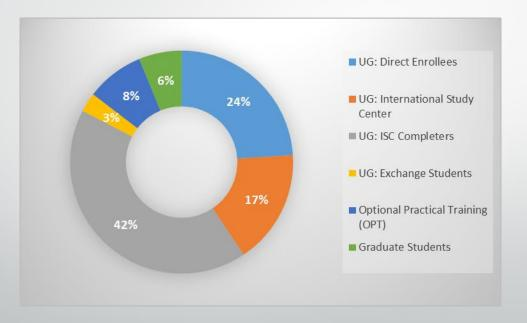
Direct Enrollees: Students directly admitted into the mainstream undergraduate program

International Study Center (ISC): JMU's pathway program

ISC Completers: Students who completed JMU's pathway program and matriculated into the mainstream undergraduate program

Exchange Students: Students enrolled in the mainstream undergraduate program for one to two semesters

Optional Practical Training (OPT): authorized employment post-graduation



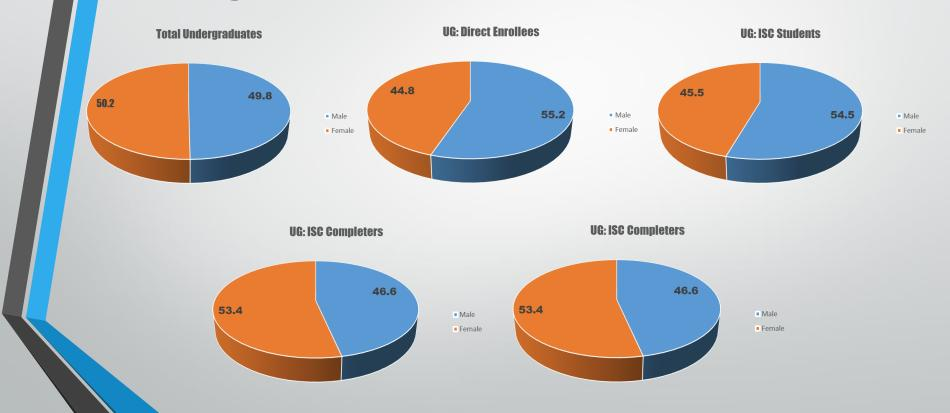
*UG: Direct Enrollees: 143 students; ISC: 99 students; ISC Completers: 251 students; Exchange Students: 17 students; OPT: 50 students; Graduate: 37 students

Undergraduate Student Data

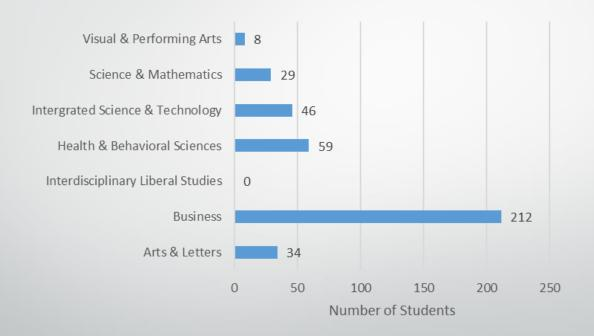
Fall 2016



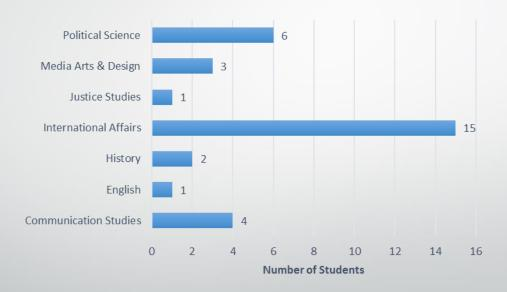
Undergraduate Student Enrollment by Gender



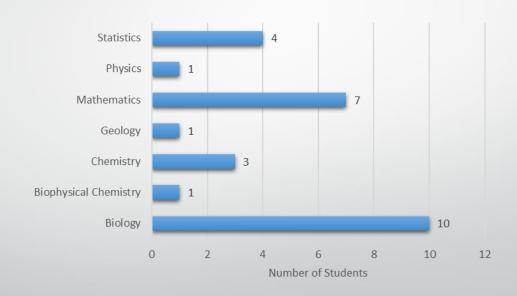
Undergraduate Student Enrollment by College



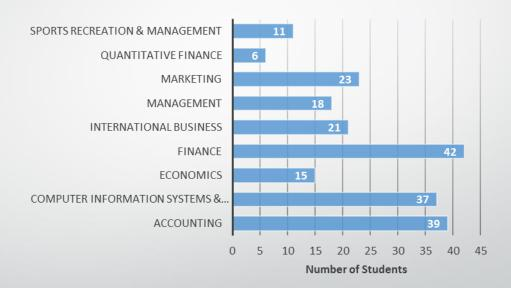
College of Arts & Letters



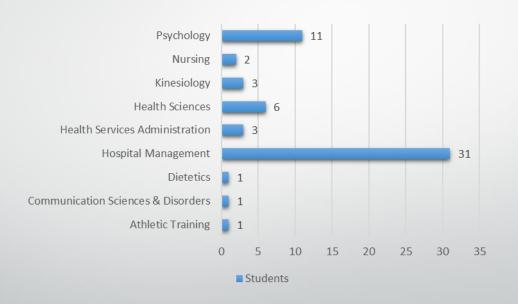
College of Science & Mathematics



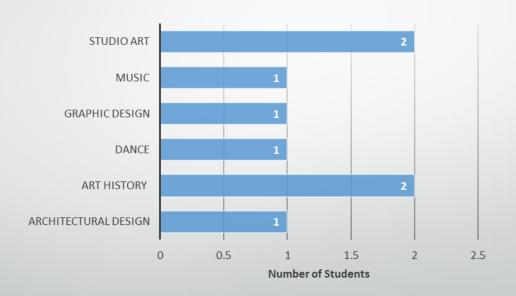
College of Business



College of Health & Behavioral Science



College of Visual & Performing Arts

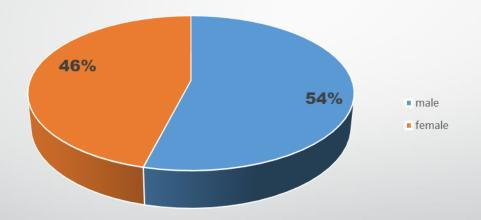


Graduate Student Data

INTERNATIONAL STUDENT LEADERSHIP CONFERENCE

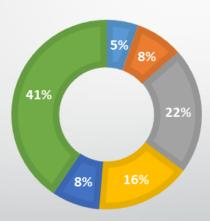
Fall 2016

Graduate Student Enrollment by Gender



Graduate Student Enrollment by College





TOP 4 GRADUATE PROGRAMS*

Performance, Pedagogy, & Literature

12 旅旅旅旅旅旅旅旅旅

Strategic Leadership

4 RRR

Clinical School Psychology

3 ŘŘŘ

Computer Science

3 旅旅



Published Fall 2016 by JMU International Students & Scholar Services. Source Internal Statistical Reports, James Madison University