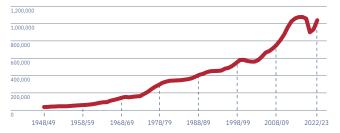


International Students

1,057,188 international students enrolled at U.S. higher education institutions and were on Optional Practical Training (OPT) in the 2022/23 academic year.

INTERNATIONAL STUDENTS, 1948/49 - 2022/23



In 2022/23, the total number of international students **increased by 12%** from the prior academic year and **surpassed one million.**

NEW INTERNATIONAL STUDENTS*



*New international students enrolled for the first time at their U.S. higher education institution.

Newly enrolled international students increased by **14 percent to 298,523** in 2022/23, higher than pre-pandemic totals.

U.S. STATES HOSTING INTERNATIONAL STUDENTS, 2022/23



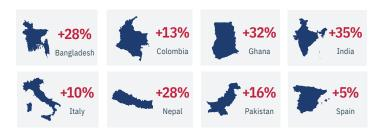
The top states hosting international students were **California**, **New York**, and **Texas**.

LEADING PLACES OF ORIGIN OF INTERNATIONAL STUDENTS, 2022/23

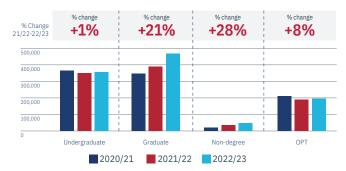


Students from China and India accounted for 53% of international students.

LEADING PLACES OF ORIGIN OF INTERNATIONAL STUDENTS AT ALL-TIME HIGHS, 2022/23



ACADEMIC LEVELS OF INTERNATIONAL STUDENTS



International graduate students reached an all-time high of 467,027 in 2022/23.

SELECTED FIELDS OF STUDY FOR INTERNATIONAL STUDENTS, 2022/23



55% of international students studied in STEM fields in 2022/23.





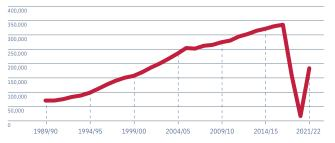




U.S. Study Abroad

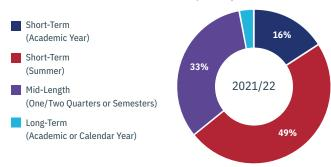
188,753 U.S. students studied abroad for academic credit in the 2021/22 academic year.

U.S. STUDENTS STUDYING ABROAD, 1989/90-2021/22



In 2021/22, the total number of U.S. students who studied abroad for academic credit **increased to 188,753 students**, a nearly 13-fold increase of 1,197%.

DURATION OF U.S. STUDY ABROAD, 2021/22



Almost half of all U.S. students studied abroad during the summer, a total of **92,424 students**.

SELECTED FIELDS OF STUDY FOR U.S. STUDY ABROAD, 2021/22

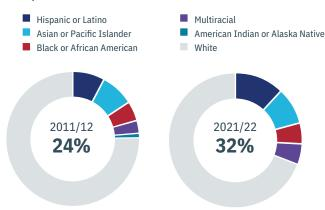
Business and management 21%	Social sciences	Physical and life sciences 8%	Fine or applied arts
	ĘĞ;	(
Foreign language and international study	Engineering 6%	Health professions 6%	Communications and journalism 5%

LEADING DESTINATIONS OF U.S. STUDY ABROAD STUDENTS, 2021/22



Europe hosted **73%** of all U.S. students who studied abroad.

RACE/ETHNICITY OF U.S. STUDENTS STUDYING ABROAD



The proportion of underrepresented students studying abroad has increased over the past 10 years.

OTHER FORMS OF EDUCATION ABROAD, 2021/22

More than **12,690 U.S. students** participated in non-credit work, internships, volunteering, and research abroad, in addition to the 188,753 students who received academic credit for study abroad in 2021/22.

TOP 3 HOSTS OF U.S. NON-CREDIT EDUCATION ABROAD:







249 institutions reported that more than **16,620** students received academic credit for an online global learning experience.





