



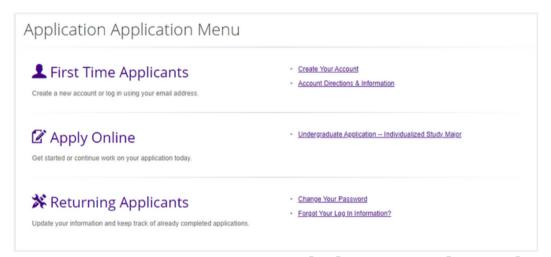
- <u>Apply</u> to JMU's Education (Bachelor of Individualized Study) BIS program
- Check your Admission Status
- Pay your deposit\*
- Complete required training modules

<sup>\*</sup>Your deposit may be waived under certain conditions. Contact Program Director for more information.

# Applying to JMU's Education BIS programs

#### Start at applyweb.com/jmubis

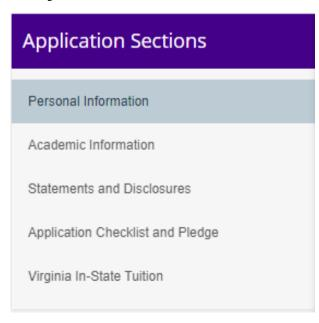
Do not apply through any other JMU application link




Create an account and then apply online.

Be sure to use your full legal name and appropriate spelling and capitalization.

You can save the application and come back to it any time.



You will need to fill out all five sections to complete your application.



JMU needs your **official** transcripts for all colleges and universities where you have earned credits. Transcripts may be sent electronically (usually faster) to adp@jmu.edu or mailed to:

Adult Degree Program - Individualized Study Major
James Madison University
MSC 6906
127 W. Bruce Street
Harrisonburg, Virginia 22807

Your application is not considered complete until you have submitted the online application and all your transcripts by the appropriate deadline.

Priority Consideration: **February 10-April 1**Application Deadline: **July 1** 

Students who have prerequisites to complete are encouraged to apply by April 1 for summer classes.



Please do not send transcripts to the Office of Admissions. When given the option as to where your transcripts should be sent, please choose "other" or "employer" and enter ADP@jmu.edu. This should be available under "Set delivery destination" potentially as "Send to another individual". Transcripts are considered official only if they are sent to JMU directly from the issuing institution.

After your transcripts have been sent keep a copy of your conformation email, so tracking of the document will be easier. If you are currently taking classes, you must submit updated official transcripts after your grades are posted. If you have any questions as you proceed through the process, please feel free to reach out!

If you are under the age of 24, your parent or legal guardian may have to complete part of the application.

#### **Check your admission status**

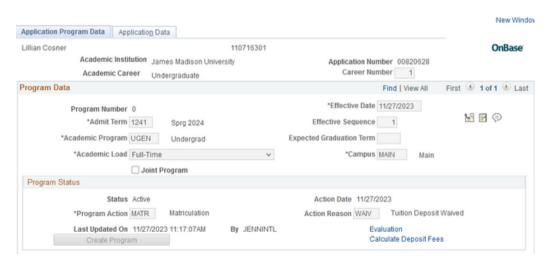
Activate your JMU eID using the instructions received in your email. Log in to MyMadison and access the Applicant Center to confirm your status. You will also see a checklist if there are actions items to complete.

### **Pay Your Deposit**

To accept your offer of admission, you must pay a deposit\*. You will need to access your M3 account through the "Student" tab in MyMadison.



You can find more detailed instructions at: <u>https://www.jmu.edu/ubo/student-</u> <u>accounts/m3.shtml</u>



<sup>\*</sup>Your deposit may be waived under certain conditions. Contact Program Director for more information.

## Complete four required training modules

Log in to MyMadison and access MyServices to access the training modules.

Three are through Kognito:

- Mental Health (40 minutes)
- Sexual Misconduct Prevention (75 minutes)
- Alcohol and other Drugs (40 minutes)

And one is through Vector Solutions:

• Belonging

These must be completed by the deadline to avoid a hold on your record. Please visit: <a href="https://www.jmu.edu/studentaffairs/student-resources/required-programs.shtml">https://www.jmu.edu/studentaffairs/student-resources/required-programs.shtml</a> for more information.

As online students, you are NOT required to complete the immunization process. If you get an email about immunizations as a new student, please reach out to the university health center and let them know you are a BIS student. Karen Kennedy can help remove the hold and the requirement. kenne3ke@jmu.edu